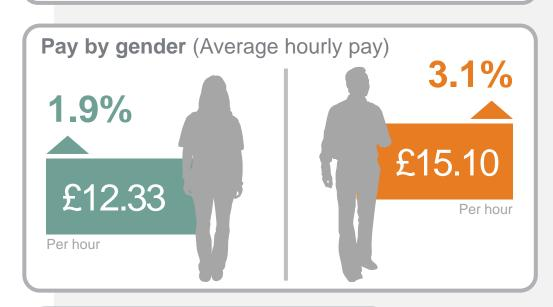
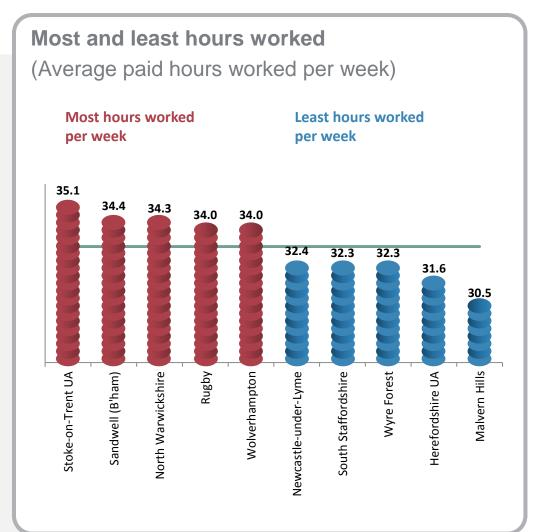
## PAY LEAGUE 2014 WEST MIDLANDS

## **Key findings**

- Average West Midlands pay is rising faster than the national average
- Growing pay gap between men and women
- Significant local differences in hours worked and average annual pay



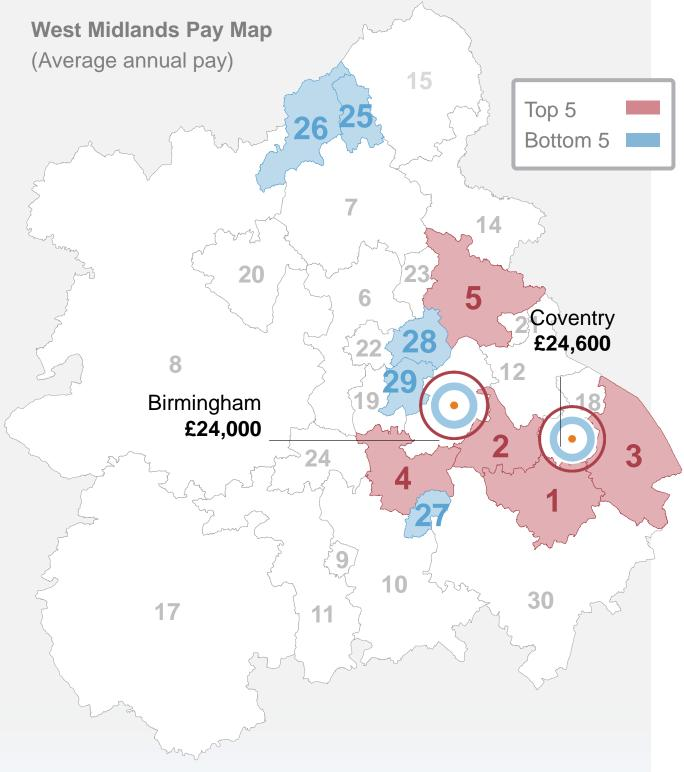


## Pay League 2014: West Midlands (Average annual pay)

(AVE	erage annual pay)	
1	Warwick	£30,700
2	Solihull	£30,600
3	Rugby	£30,400
4	Bromsgrove	£29,400
5	Lichfield	£28,500
6	South Staffordshire	£27,000
7	Stafford	£26,700
8	Shropshire	£26,300
9	Worcester	£26,000
10	Wychavon	£25,900
11	Malvern Hills	£24,800
12	North Warwickshire	£24,700
13	Coventry	£24,600
14	East Staffordshire	£24,300
15	Staffordshire Moorlands	£24,300
16	Birmingham	£24,000
17	Herefordshire	£23,800
18	Nuneaton and Bedworth	£23,800
19	Dudley	£23,800
20	Telford and Wrekin	£22,800
21	Tamworth	£22,500
22	Wolverhampton	£22,500
23	Cannock Chase	£22,400
24	Wyre Forest	£22,100
25	Stoke-on-Trent	£22,000
26	Newcastle-under-Lyme	£21,700
27	Redditch	£21,300
28	Walsall	£21,100
29	Sandwell	£21,100
30	Stratford-on-Avon	No data

UK average

£27,200



Source: All data from the provisional 2013 Annual Survey of Hours and Earnings (ASHE), published by the ONS in December 2013 and available here: <a href="www.ons.gov.uk">www.ons.gov.uk</a>. All averages are means.