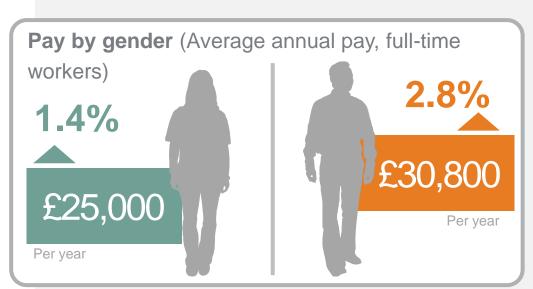
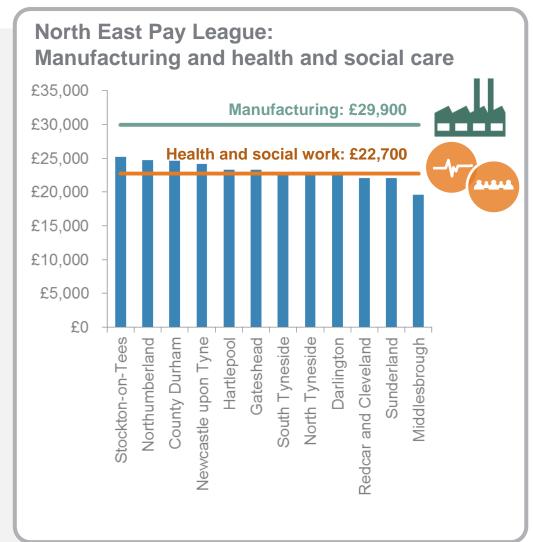
PAY LEAGUE 2014 NORTH EAST

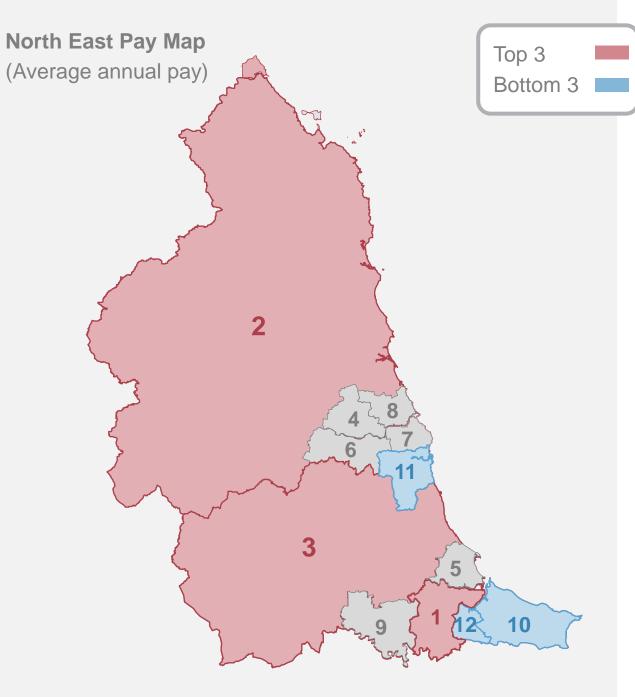
Key findings

- Average North East pay is rising faster than the national average
- Growing pay gap between men and women
- Manufacturing pay up sharply, while health and social work pay has fallen





Pay League 2014: North East (Average annual pay) Stockton-on-Tees £25,200 Northumberland £24,700 **County Durham** 3 £24,600 Newcastle upon Tyne 4 £24,200 5 Hartlepool £23,300 6 Gateshead £23,300 7 South Tyneside £23,000 North Tyneside 8 £22,600 9 Darlington £22,400 Redcar and Cleveland 10 £22,100 11 Sunderland £22,100 12 Middlesbrough £19,600 North East average £23,400 £27,200 **UK** average



Source: All data from the provisional 2013 Annual Survey of Hours and Earnings (ASHE), published by the ONS in December 2013 and available here: www.ons.gov.uk. All averages are means.